RAKE AND HOE GARDEN CLUB

YEAR: 2012-2013

Photographs by Barbara Mullin

IDI category: PHOTO ALBUMS

IDI Code: 2012-2013-Photo Album

The Garden Club of New Jersey, Inc.

Vivian Morrison, President

Blue Star Memorial Markers

A Living Tribute to the Men and Women of New Jersey who served in the Armed Forces

he most enjoyable events for me, as president of GCNJ, were the dedications of Blue Star Memorial Markers throughout the state. This is one of the most meaningful programs we support and it is a source of pride that this program originated in New Jersey. Presently, we have 30 Highway, Memorial and By-way markers in our state. The Blue Star Committee has worked diligently with the Department of Transportation in locating appropriate sights as well as encouraging local garden clubs to do the same.

A classic event was the dedication of a By-way marker at Shadowlawn Park in Westfield, by the Rake and Hoe Garden Club of Westfield, who chose November 11, 2011, at 11 am to dedicate their marker—complete I with patriotic band music, color guard, veterans, scouts and their junior garden club taking part. It was a glorious morning, one which I shall never forget.



It is of the utmost importance to me that we remember and never forget what our veterans have done for us.

We can in no way repay them but we can remember.



State Senator Christopher "Kip" Bateman with members of GCNJ at the Readington, Hunterdon County, Blue Star Memorial location. When erected in 1946, it was the first commemorative sign in the nation dedicating a highway as a Blue Star Highway. US Route 22, and Interstates 78, 80, 287 and 295 are dedicated as memorial highways. The program has been extended to include smaller roads and garden settings (Blue Star Memorial By-ways) and veterans cemeteries or facilities (Blue Star Memorials).



Rake & Hoe Board at Diana Kazazis
Centerpiece and other flowes by B. Mullin













Rake & Hoe annual Sept Auction o n9-12-12 Some Designs made by B Mullin for auction





Rake & Hoe annual Sept Auction o n9-12-12 2 of 7 Designs made by B Mullin for auction







Rake & Hoe September 12, 2012

Delicious Refreshments served







Rake & Hoe Gen. Meeting 10-10-12 Centerpiece by Barbara Mullin- Almost all Garden flowers





Rake & Hoe Gen. Meeting 10-10-12 Hostess Kay Cross







Rake & Hoe- 10-10-12 Nancy Wallace Trophy Various entries







Rake & Hoe- 10-10-12 Nancy Wallace Trophy
Pat Wilson with her Tussy Mussy winner





Rake & Hoe- 10-10-12 -Program on Herbs Melinda Mucha of Miller Cory-Speaker





October 16, 2012 Workshop given by & in home of B. Mullin All working materials set up & Ladies working happily









October 12, 2012- Plant Exchange at M Peitruszki's Some of the Ladies who braved to misty day.





October 16, 2012 Workshop making "L" Design
After the "L" completed, Barbara showed how to convert it into a Triangle





October 16, 2012 Workshop making "L" Design Rake & Hoe Members showing their finished designs





October 16, 2012 Workshop making "L" Design Rake & Hoe Members showing their finished designs





October 16, 2012 Workshop given by & in home of B. Mullin Finished Design by Jeanne Ryan







October 16, 2012 Workshop making "L" Design Rake & Hoe Members showing their finished designs





Rake & Hoe Board-at Kris Luka's desin by Barbara Mullin Irene Greenstein & Pres/Lechner





December 12, 2012- R & H Centerpiece by M Nolas
C. Schirm and Mary Smith prep as Hostesses





December 12, 2012-Hostesses-L Perry,C Schirm,C D'Arreca J Monaghan & Centerpiece by M Nolas









12-12-12 R & H Regular Meeting -Kay Cross demonstrates
Margot Partridge & Clare Minick- participate





12-12-12 R & H - Set ups for Christmas workshop
Alice Cowell & Joan Barna participate





12-12-12 R & H -President- Gayle Lechner & Jeanette & Richard Pelikan participate





12-12-12 R & H -Anna Daurio & Sally Kerins Gayle Lechner, Margaret Sailer & Marianne Murray





January 7, 2013-Designs for Rake & Hoe Board





January 7, 2013- Rake & Hoe Board at Barbara Mullin's with Erica Fried- Some of the Lunch





January 7, 2013- Rake & Hoe Board at Barbara Mullin's with Erica Fried- Some of the Desserts





January 9, 2013- Rake & Hoe General Meeting Centerpiece by Nancy Smith- Sally Kerins Hostess







January 9, 2013- Rake & Hoe General Meeting

Delicious Refreshments










January 9, 2013- Rake & Hoe General Meeting Bruce Craford Director of Rutgers Gardens Speaks on "Curb Appeal" Making the best of your front entry.



mote-AH Ahotos for 2-13-17 taken lyThe Pelikuns

▼ Rake & Hoe Regular Meeting February 13, 2013 ▼
Gorgeous Centerpiece by Jill Sitcer







Linde Mike

Jill Site



♥ Rake & Hoe Regular Meeting February 13, 2013 ♥
Hostesses- Faten Mahran, Adah Levin, Linda Miske with Joan Barna





▼ Rake & Hoe Regular Meeting February 13, 2013 ▼ Members enjoying refreshments

Karen Jolley-Gales College Schmidt



Nancy Smith Sharon Jittle





Richard Pelikan

Dobbie Grecco



▼ Rake & Hoe Regular Meeting February 13, 2013 ▼ Members enjoying refreshments

Jill sitce

Pot Wilson





▼ Rake & Hoe Regular Meeting February 13, 2013 ▼ At Ways and Means- Pam Kolb & Lee Perry







▼ Rake & Hoe Regular Meeting February 13, 2013 ▼ Program on Greenwood Gardens- Matthew Gundy & Louis Bauer





▼ Rake & Hoe Regular Meeting February 13, 2013 ▼ Program on Greenwood Gardens- Matthew Gundy & Louis Bauer










Dianals Blue Winner Stretch Design





Ressy Smiths Langing Dealsn

alice Cowell's Small under water Derign,

February 17, 2013- GCNJ Flower Show-Community Gardens Grant awarded to Rake & Hoe \$1,000.00 For refurbishment of Shadowlawn after "Sandy" Alice Cowell, Beth Siana and GCNJ Pres. Vivian Morison



March 13, 2013- Rake & Hoe-2 Centerpieces

By Diana Kazazis-showing ideas for Easter wreath workshop







March 13, 2013- Rake & Hoe-2 Centerpieces
By Diana Kazazis-showing ideas for Easter wreath workshop

















alice Cowell







Barbara Mullin

Pegg Smitz





March 13, 2013 Rake & Hoe- Judy Kamp Competition





Enca Freed

April 1, 2013- R & H Board at Marylyn Straight's
Hostess Marylyn and Beth Hanscom- with lovely centerpiece created at workshop







April 9, 2013-Rake & Refreshment Table loaded with goodies





April 9, 2013-Rake & Hoe Hosts-and Table Marianne Murray, Peggy Smith, Richard & Jeanette Pelika & Pat Wilson











Twig Terrariums are lush little landscapes within glass. We create terrariums using plants and miniature scenes, from tiny hikers stumbling upon a waterfall to gritty urban street snapshots.

Shop in person at Twig's store in Brooklyn, or click online to get your hands on a little green world!

- Readymade Terrariums & Kits Ship Nationwide - Custom Orders Welcome (Sky's the limit!)
- Regular Workshops & Classes
- Weddings, Events, & Installations

Twig Terrariums has been featured in The New York Times, Real Simple, Entrepreneur, Everyday with Rachael Ray, and more!

info@twigterrariums.com www.twigterrariums.com 287 3rd Avenue | Brooklyn, NY 11216 | 718-488-TWIG



April 9, 2013-Rake & hoe Program Twigs: Tiny Worlds







April 9, 2013-Rake & hoe Program Twigs: Tiny Worlds










April 10, 2013- Visit to Westfield Historical Society
Home of Claire Brownell Memorial Wildlife Garden







April 10, 2013- Visit to Westfield Historical Society
Home of Claire Brownell Memorial Wildlife Garden





April 10, 2013- Visit to Westfield Historical Society
Home of Claire Brownell Memorial Wildlife Garden







May 8, 2013- Rake & Hoe General Meeting-Hostesses- Landa Parker, Darielle Walsh and Design- Gail Kender





May 8, 2013- Rake & Hoe General Meeting-Hostesses- Landa Parker, Darielle Walsh and Design- Gail Kender





Barbara M.

Secret Garden Tour - May 30, 2013

Take Euclid Ave. all the way to Mountain Ave., turn right, then make a left onto New Providence Road. Continue on New Providence up to Ackerman Ave., make a right and drive to the top of the hill. Turn right onto Coles Ave., the entrance to Trailside Nature Center will be on your left. Immediately make a sharp left and follow the path down to the gate on your right.

Master Gardeners of Union County Demonstration Gardens (see attached description and map)

Return via Coles, Ackerman and New Providence Aves. After Route 22, Hillside Ave. will be the 3rd right.

460 Hillside Ave

I would love to say I had a lot to do with the design and ideas behind our gardens, but really we are the fortunate recipients of the former owner and his obsession and love for his old English gardens. When we were looking for a home in Westfield after many years of city living, choosing a home with great outdoor space was most definitely a priority for us and the gardens of our home and how meticulously the former owner cared for the grounds was most definitely a major draw.

We moved in to our home in December of 2007 so as much as we loved what we saw in October, we really had no idea how much we were going to love our gardens in the Spring time. The first tree to bloom is the Weeping Crabapple which hangs over our driveway and provides us with such a beautiful umbrella of white flowers in the early Spring. As it's white flowers begin to cover our driveway, the vibrant large purple Azalea bush that sits in our front yard along with our 2 Dogwoods to the left of the driveway and in the center of our front lawn begin to bloom. The Dogwoods have had some trouble this year, but we hope this is just temporary as a result of the tough year of storms. Like most people, we lost multiple large old pine trees and we continue to try and reseed and recover. The driveway is also lined with some nice size Irises, and a very fragrant Lilac bush that give this side of the house some great color and smell.

As you walk around the house we have some additional Azaleas that bring life to the side yard and lead you down the stone pathway/steps where the Peonies and Rhododendron bloom for a good part of the Spring. We recently moved our bird bath down to the lower part of our yard as well as some rocks to open up a flat lawn area that can provide a little ball playing area as our 2 young girls become more active and really needed some space. In years past the mature pink rose bush begins to creep up over our arbor, but hurricane Sandy did some major damage to that as well and it really needed to be cut all the way down. So far it appears to be coming back and we hope to have our pink roses back soon. The side of the hill is covered in a blue Creeping Phlox that begins to cover the hill nicely in early Spring and lasts throughout much of the summer. We recently planted a few more of these to really provided that area with some color. As you travel around back, the bi-level yard is separated with a very old rock wall which is original to year the home was built (1913) with creeping ivy and a small water feature. The entire back area is scattered with multiple different varieties of Hostas that provides great green back drop for our potted plants as well as the other annuals that we plant in early Spring. The Hostas grow very quickly which is good since every year the deer seem to get bolder and more hungry and continue to feast every night on them. (continued, next page)

My birthday is in early May and often falls right around Mother's Day so the only thing I ask for every year is a day to pick my flowers and plant my flower boxes with my husband. Considering he is absolutely the garderner in our home, this is a very easy gift and has become a bit of a yearly tradition for us which I hope to continue for many year in our home. I honestly think our home does not look complete without them. In the fall I like to replant them with mums for a few months. At some point during the Spring, we always get a nice week long visit from my in-laws who feverishly work to help us get our gardens in order. My husband clearly has learned most of his gardening skills from his Mom who is always so helpful with her guidance.

Joyce Rosely

Continue along Hillside Ave, make a left onto Lawrence Ave. The house is at the next intersection on the right. Kindly begin by coming toward the front stonewall area and view the new plantings all around front area. Then follow the stone pathway to the back of the yard (at the Lawrence Ave. side of the house) and view the side gardens and then enter backyard through that black gate.

288 Watchung Fork

When we purchased this property --- there seemed to be quite a lot of front lawn and we really wanted to create some type of focal point with stone, slate, shrubbery and flowering plants. We also needed to add a pathway to get to the backyard (on the Lawrence Ave side of the house.) . We had a stone wall and piazza designed - which allowed us to place many new and interesting flowers and plantings on both sides of the stone wall . And , the pathway we created , allowed us to tuck in a small seating area with stone bench, bird bath and more flowering plants along the side of the house .

Among the varieties that we added to the front and backyard are -- peonies, echinacea, Japenese iris, Siberian iris, Iilacs, black eyed Susans, astilbe purple candle, hydrangea, foxtail grass, witch hazel, perovskia and several other varieties Because of Hurricane Sandy two of our very large oak trees came down in front due to the high winds . In their place we have just recently planted 4 Okame cherry trees, which should, hopefully, bloom by next season .

We enjoy our back patio and our very private gardens all year long and although we do not have the same kind of time and energy as the wonderful retired former owner, we do try our best to keep up what he started. In addition, we attempt to plant a rather extensive vegetable garden on the side of our driveway every year that we love feeding our family and often some friends for a good part of the summer. Again, if only we can win our battles against the cute bunnies and very friendly deer, we would grow even more!!

Ioanne & Dave Womelsdorf

Follow Lawrence Ave. south and make a left turn onto Dudley Ave. You are welcome to park in the driveway.

304 E. Dudley Ave.

My garden is filled with an assortment of colorful flowers. The Driveway landscape starts with a White Dogwood tree and on the bottom tier of plantings you will find Liriope and Variegated Liriope. We added the driveway staircase in 2009 which is flanked with Dwarf Pink Azaleas. The second tier consists of an assortment of perennials from Pink Coneflowers, Autumn Joy Sedum and Black Eyed Susan and each second tier is centered with Pink Carpet Roses. The top tier starts with the dogwood followed by Purple Salvia. It then leads into small dragon lady holly trees. We added garden Cyprus and finished with clusters of Viburnum. On the other side of the staircase the top layer has a Nelly Stevens Holly tree on the corner, a pink double knock out rose bush with a Japanese Maple. Close to the side porch there are three tardiva. Hydrangea trees with an under planting of forsythia, yews and skip laurels. The front of the home is filled with hedged out box woods and privets. The front foundation plantings are centered around urns, with hydrangeas and holly around them. In addition there is plenty of catmint and daylillies on the corner of Dudley and Lawrence. We also like to hang hanging baskets on our front porch. Enjoy the tour!

Allison Rudow

Continue along Dudley to Mountain Ave and make a right turn, then immediately make the first left onto Euclid Ave. Follow Euclid past Broad St. and then make the third right,

518 Tremont Ave.

(and integrated Pest Management (IPM) (ander) IPM is an approach that focuses on preventing problems by providing the best possible growing conditions and selecting pest and disease resistant plants. Once an area is planted, any weeds or pests are treated using the method with the least impact on the environment.

The Freedom Garden This red, white, and blue garden was planted to inspire patriotism, honor our American flag and to remember those affected by the events of September 11, 2001.

8 plants are also tolerant of poor-to-average soils. Some may even prefer poor, but well drained soils.

The Native Plant Garden Environmentally beneficial, these native-to-the-USA plants require less water, no fertilization, are resistant to most pests and diseases and are low maintenance.

Memorial Gardens - planted with small trees and shrubs suitable for the home garden. All the varieties were selected for their

10–13 multiple seasons of interest, suitability to the site, or are a unique plant you don't see every day.

The Cutting Gardens contain flowering annuals and perennials, which are cut

weekly throughout the growing season, arranged into bouquets and donated to cancer centers. Started in 2007 they have donated over 13,000 flowers and greens in bouquets.



The Ground Cover Bed contains low spreading plants that can be used effectively as ornamentals or to control weeds, storm water runoff, and erosion.

The Conifer Shrub and Evergreen Tree Beds illustrate the beauty of using trees and shrubs as excellent ornamentals in the landscape. Shrubs, groundcovers, and tree roots provide a fibrous web that stabilizes and anchors the soil, preventing erosion.

The Perennial Bed contains plants that will return year after year, creating a lasting foundation for our flower gardens. Plant selection is based on form, color, season of bloom, flowers and foliage that is beautiful even after bloom.

The Entry Bed, named for its location within the Demonstration Gardens, combines trees, groundcovers, and perennials to create a garden design and color scheme for season-long interest.

The Deer-Resistant Bed demonstrates that deer damage can be lessened by using certain plants with year-round interest.

Master Gardeners of Union County

Information: 908-654-9854 Helpline: 908-654-9852 mastergardeners-uc.org mastergardeners@ucni.org



Master Gardeners of Union County





DEMONSTRATION GARDENS

Union County Master Gardeners have maintained Demonstration Gardens on a one-acre site at Trailside in the Watchung Reservation, Mountainside, NJ since 1999. These gardens are run entirely by the volunteer Master Gardeners of Union County, Rutgers Cooperative Extension.

During the first years of the gardens, each Master Gardener class designed and planted a themed garden. Since 2004, maintaining these gardens has become a project for each current class. In addition, many of these gardens have been "adopted" by volunteer Master Gardeners who care for them on an on-going basis.

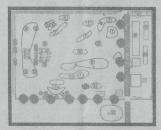
FRUIT AND VEGETABLE GARDENS

The Sharing Garden, in operation since to 2002, grows fresh produce for donation to low-income Union County families. As of 2010, the Sharing Garden has donated more than 15,000 pounds of vegetables to 20 community food banks.

Some of the vegetables are grown in raised beds. A raised bed is a frame placed on the ground and filled with rich garden soil. The soil in the bed is higher



than the surrounding ground, resulting in better drainage. The soil is not compacted by foot traffic so it stays fluffy and yields more. The elevated plants are also at a convenient working level, making it easier to care for them. Crops are seasonally rotated to prevent pests and diseases. Our most prolific summer crop is



tomatoes; other crops include lettuce, cabbage, green beans, zucchini, Swiss chard, cucumbers, eggplant, and peppers. In the spring and fall we grow broccoli, cauliflower, Savoy cabbage, collards, kohlrabi, and winter lettuce.

The Sharing Garden Annex provides voluntaers with a space to develop their gardening skills, experiment with new varieties of vegetables and organic gardening techniques, and teach land stewardship to the general public. Much of the Annex produce is combined with Sharing Garden produce for donation to Union Coulty soup kitchens.

The Berry Patch was started in late September, 2006. Included in the patch are blueberries, raspberries, blackberries, Juneberries, figs, cherries and strawberries. To protect the crops, bird netting is placed over the hoops.

THEMED GARDENS

Green and White Welcome Garden
Welcome! A green and white planting
theme has been used to promote a coding,
peaceful feeling as you begin a tour of our
gardens. A stone path leads you through a
planting of shrubs, ferns, perennials and
bulbs.

Other Shade Garden contains a variety of plants, from woody plants to bulbs, annuals, and perennials. Properly selected shade plants ensure interest throughout the season and offer a variety of foliage

The Friendship Garden The plants in thi garden were selected to be shared with friends by various methods of propagation: digging up and dividing the crowns, clumps, o rhizomes, and then replanting; lifting bulbs and separating the small offsets and then replanting; or collecting seeds to plant.

The Cold-Hardy Tropical Bed displays a surprising number of exotic and unusual plants that can survive winters in NJ. While the term cold-hardy tropical may sound strange, many plants of at least subtropical and warmer-climate origin are more tolerant of cold than more tolerant of cold than of the superiority of the

expected. Some of these plants naturally originate in climates that are fairly cold in winter and have evolved strategies for coping with periods of climatic cooling.

ALL ITEMS BELOW ARE RAKE AND HOE YEARBOOK ITEMS.

First mention of Juniors.

Place YEAR it appeared in space. May check sheets copied from Yearbooks on tables.

Sweet Sixteen Party for Annual Meeting
Judging of Christmas Designs, Packages, Ornaments
Bought Geese for Mindowaskin Lake.
How to make a Terrarium
Why read Newsletter?
BYOH (and 2 chairs)
Became member of GCNJ
the Diggers – original flower people (flower power)
Celebration of Miller-Cory House Museum
Well-Seasoned
GCNJ Dues and Newsleaf\$64.
Year Past Presidents began to be known by own name
Each member must sell 10 tickets
Mini flower and Horticulture Shows
Lyons Hospital weekly flower service
First Deck the Halls House Tour
First open home flower show
Sign of Ecology
Up, Up and Away
First Auction
First Flower Show

THE RAKE AND HOE GARDEN CLUB ANNUAL MEETING AND LUNCHEON

ECHO LAKE COUNTRY CLUB JUNE 12, 2013

Call to Order and Welcome

Gayle Lechner

Invocation

Karen Jolley-Gates

Pledge of Allegiance

Diana Kazazis

Luncheon

Business Meeting

Minutes

Treasurer's Report
Announcements

President's Remarks

Gayle Lechner

Barbara Mullin

Frica Fried

Awards

GCNJ

Club Awards

Program

Photography

Installation of Officers

Pin and Gavel Presentation

Anna Daurio Linda Parker Barbara Mullin

Gayle Lechner

Karen Jolley-Gates

Adjournment









June 3, 2013- R & H Board meeting at Maryann Pietruszki's "Vegetable Garden" Cake in Marzipan- Yum and Lovely









June 3, 2013- R & H Board meeting at Maryann Pietruszki's Gayle Lechner received Cetificate of Merit from GCNJ





June 3, 2013- R & H Board meeting at Maryann Pietruszki's GCNJ President elect-Barbara Mullin receives gift from Board-Nation GC Silk Scarf with all of the State logos on it





June 11, 2013- Decorated watering eady to receive floral designs for Rake & Hoe June Lunchean





June 12, 2013- Centerpieces prepared by design committee









June 12, 2013- Various Awards given at Rake & Hoe luncheon















June 12, 2013- Various Awards given at Rake & Hoe luncheon





-



















June 12, 2013- Rake & Hoe Annual Luncheon at Echo Lake CC New Board members- Karen Jolley Gates- President













June 12, 2013- Rake & Hoe Annual Luncheon at Echo Lake CC GCNJ President, Barbara Mullin installs Officers





June 12, 2013- Rake & Hoe Annual Luncheon at Echo Lake CC Rose Ceremony installation- Note Nancy Smith was away





June 12, 2013- Rake & Hoe Annual Luncheon at Echo Lake CC Gayle Lechner gives R & H Pin and Gavel to Karen Jolley-Gates





June 12, 2013- Rake & Hoe Annual Luncheon at Echo Lake CC
Karen Joiley-Gates gives acceptance speech





THE RAKE AND HOE GARDEN CLUB ANNUAL MEETING AND LUNCHEON

ECHO LAKE COUNTRY CLUB JUNE 12, 2013

Call to Order and Welcome

Gayle Lechner

Invocation

Karen Jolley-Gates

Pledge of Allegiance

Diana Kazazis

Luncheon

Business Meeting

Minutes

Treasurer's Report
Announcements

President's Remarks

Gayle Lechner

Awards

GCNJ Club Awards

Program

Photography

Installation of Officers

Pin and Gavel Presentation

Barbara Mullin Erica Fried Anna Daurio Linda Parker

Barbara Mullin

Gayle Lechner Karen Jolley-Gates

Adjournment